## **OFFICE OF FOREIGN LABOR CERTIFICATION**

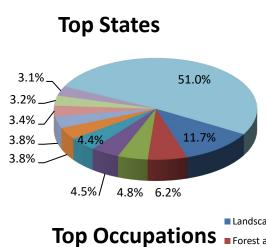
H-2B Temporary Non-Agricultural Program – Selected Statistics, Fiscal Year (FY) 2020 EOY

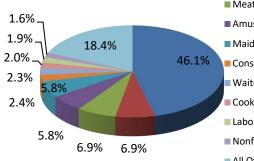
## Applications Received<sup>1</sup>

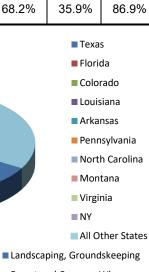
FYTD	<b>Q1</b> (Oct-Dec)	<b>Q2</b> (Jan-Mar)	<b>Q3</b> (Apr-Jun)	<b>Q4</b> (Jul-Sept)	% Change FY 2019
9,533	1,106	6,591	94	1,742	3.0%

## Applications Processed<sup>2</sup>

Determinations	FY	Q1	Q2	Q3	Q4
Total Processed	9,401	1,261	5,958	834	1,348
- Certified	8,056	906	5,444	553	1,153
- Denied	442	100	146	127	69
- Withdrawn	849	241	353	147	108
- Rejected	54	14	15	7	18
Positions Requested	188,564	39,674	105,351	13,752	29,787
Positions Certified	160,557	31,666	94,990	7,979	25,922
Processed Timely <sup>2</sup>	70.8%	89.1%	68.2%	35.9%	86.9%







Forest and Conserv. Wkrs
Meat, Poultry and Fish Cutters
Amusement and Rec. Attend.

- Maids and Housekeep. Clean.
- Construction Laborers
- Waiters and Waitresses
- Cooks, Restaurant
- Laborers, Frieght, and Movers
- Nonfarm Animal Caretakers
- All Other Occupations

<sup>1</sup>Includes all applications submitted for processing during the reporting period. <sup>2</sup>Percent of applications processed no later than 30 days before the start date of need.

<sup>3</sup>All calculations are aggregated based on the unique FEIN submitted by the employer. Multiple appearances of the same employer name may occur when associated with multiple FEINs.

Review of Positions Certified FY 2020 EOY (% of total certified FY 2020 EOY)						
	Texas	18,841	11.7%			
	Florida	9,998	6.2%			
	Colorado	7,671	4.8%			
	Louisiana	7,286	4.5%			
Top 10	Alaska	6,998	4.4%			
States of Employment	Pennsylvania	6,172	3.8%			
	North Carolina	6,087	3.8%			
	Missouri	5,413	3.4%			
	Virginia	5,166	3.2%			
	New York	4,966	3.1%			
	Landscaping and Groundskeeping Workers	73,948	46.1%			
	Forest and Conserv. Wkrs	11,117	6.9%			
	Meat, Poultry, Fish Cutters	11,059	6.9%			
T	Amusement and Rec. Attend.	9,314	5.8%			
Top 10 Occupations	Maids and Housekeep. Clean.	9,256	5.8%			
(based on SOC Codes)	Construction Laborers	3,854	2.4%			
	Waiters and Waitresses	3,642	2.3%			
	Cooks, Restaurant	3,287	2.0%			
	Laborers, Freight and Movers	3,057	1.9%			
	Nonfarm Animal Caretakers	2,507	1.6%			
	Trident Seafoods, Inc.	2,120	1.3%			
	Progressive Solutions LLC	1,634	1.0%			
	ABC Professional Tree Services, Inc.	1,106	0.7%			
	Imperial Pacific International (CNMI), LLC	1,030	0.6%			
Гор 10	BrightView Landscapes, LLC	1,009	0.6%			
Employers <sup>3</sup> (based on	Rotolo Consultants, Inc.	981	0.6%			
unique FEINs)	Alpha Services, LLC	959	0.6%			
	Triple H Services, LLC	845	0.5%			
	Silver Bay Seafoods, LLC	798	0.5%			
	Icicle Seafoods, Inc.	749	0.5%			
	Unisea, Inc.	745	0.6%			